Surname	Centre Number	Candidate Number
Other Names		2

GCE A LEVEL

A400U10-1



S18-A400U10-1



BIOLOGY – A level component 1 Energy for Life

THURSDAY, 7 JUNE 2018 – MORNING

2 hours

For Examiner's use only						
Question	Maximum Mark	Mark Awarded				
1.	12					
2.	18					
3.	21					
4.	11					
5.	17					
6.	12					
7.	9					
Total	100					

ADDITIONAL MATERIALS

In addition to this examination paper, you will need a calculator and a ruler.

INSTRUCTIONS TO CANDIDATES

Use black ink or black ball-point pen. Do not use gel pen. Do not use correction fluid.

Write your name, centre number and candidate number in the spaces at the top of this page.

Answer all questions.

Write your answers in the spaces provided in this booklet. If you run out of space, use the additional pages at the back of the booklet, taking care to number the question(s) correctly.

INFORMATION FOR CANDIDATES

The number of marks is given in brackets at the end of each question or part-question.

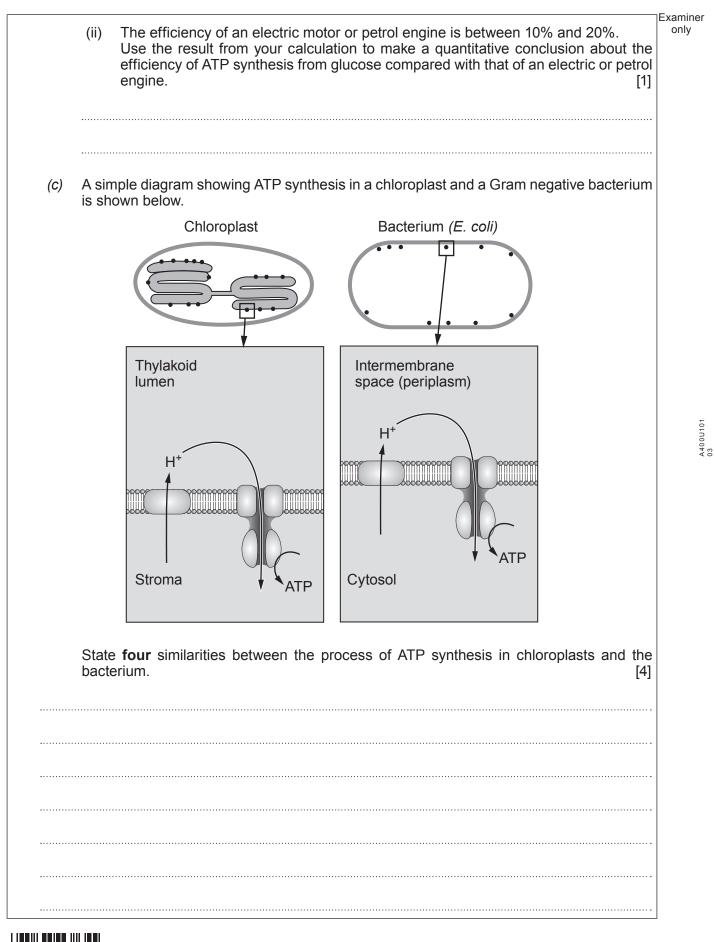
The assessment of the quality of extended response (QER) will take place in question 7.

The quality of written communication will affect the awarding of marks.

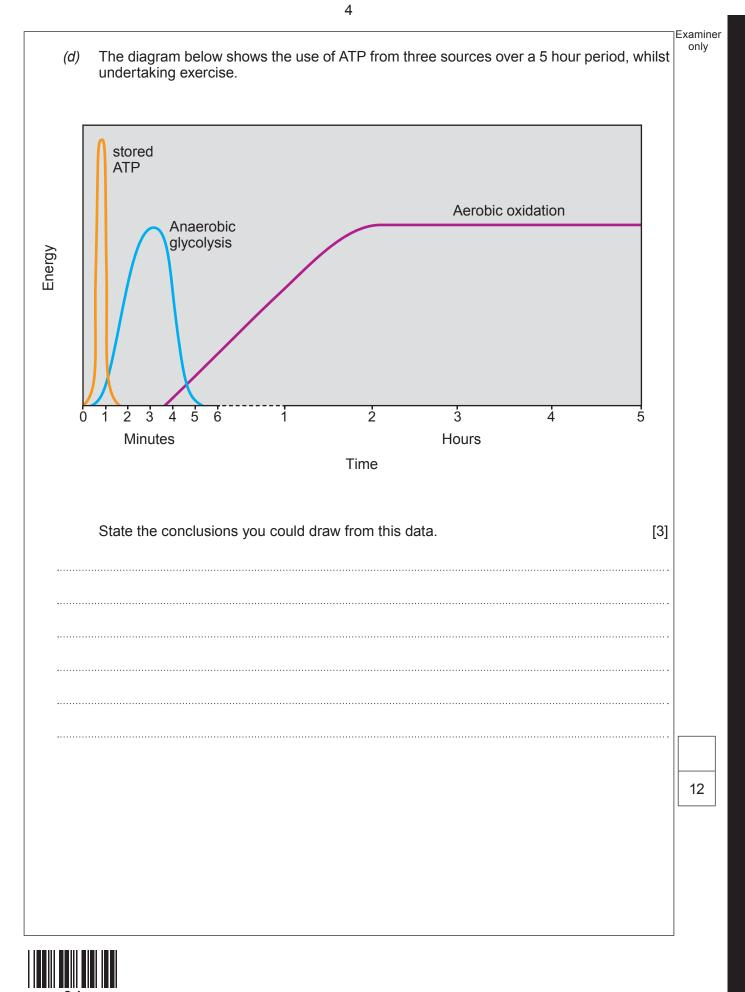


Examiner only Answer all questions. 1. ATP is regarded as a universal energy currency as it is used in all organisms for cellular processes. Draw a simple, fully labelled diagram of ATP. (a) [2] The energy released when glucose is broken down in the presence of oxygen is coupled (b) with an endergonic reaction in order to produce ATP. However, only a fraction of the released energy goes into the high-energy bonds of ATP; energy is lost as heat. Using the following equation, the efficiency of ATP production can be determined by comparing the energy in ATP synthesised with the total energy released in the respiration of one glucose molecule: efficiency = $\frac{N \times E_{ATP}}{E_{react}} \times 100$ Ν number of ATP molecules synthesised E_{ATP} energy in terminal ATP bond E_{react} total energy released in the respiration of one glucose molecule Under standard conditions $E_{ATP} = -7.3 \text{ kcal mol}^{-1}$ $E_{react} = -686 \text{ kcal mol}^{-1}$ Assume that 38 molecules of ATP are synthesised. Calculate the efficiency of ATP production from glucose for the figures above. Give (i) your answer to one decimal place. [2] Efficiency = %





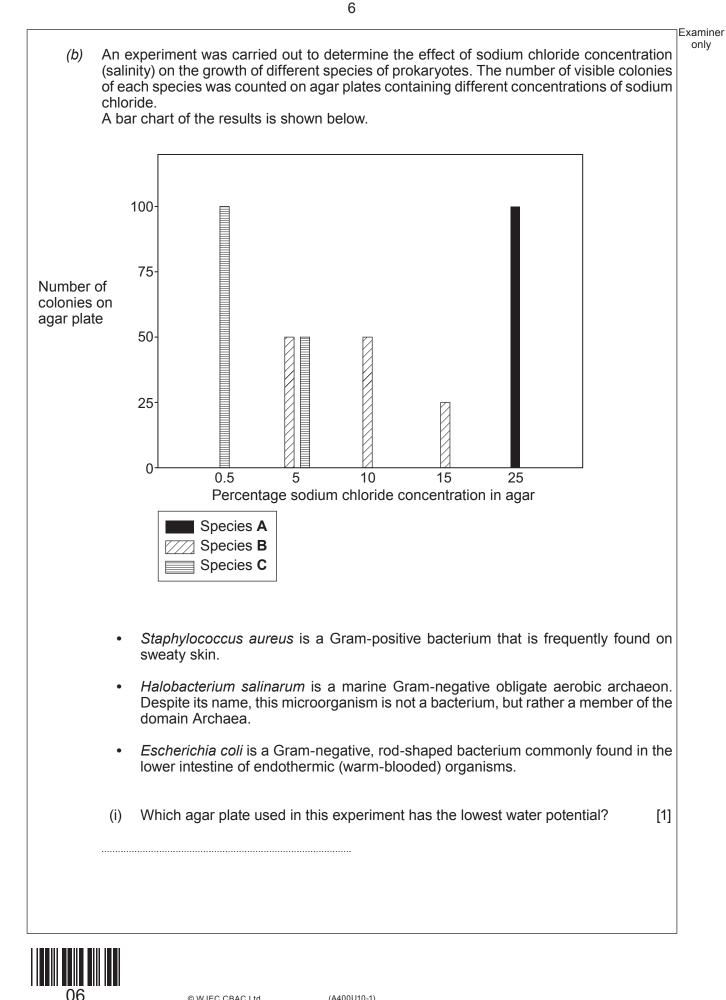




© WJEC CBAC Ltd.

form This I	an S- ayer	aea possess a cell wall which is assembled from surface-layer proteins. These -layer which is a rigid array of protein molecules that cover the outside of the cell. provides both chemical and physical protection. Unlike bacteria, most Archaea lack can in their cell walls. Describe two major features of a eukaryote which would allow you to distinguish it from a prokaryote. [1]
		One type of cell wall found in Archaea is shown below.
		S-layer Plasma membrane Cytoplasm
	(ii) 	Apart from the lack of peptidoglycan, describe how the cell walls of Gram negative bacteria would differ from those of Archaea. [2]





Identify species A-C giving reasons for your conclusions. Α Β..... C Enterococcus faecalis is a Gram-positive bacterium which also inhabits the gastro-

(iii) intestinal tracts of humans and other mammals. Briefly describe two ways in which you could distinguish between Enterococcus faecalis and Escherichia coli. [3]

7



(ii)

Examiner only

[3]

(c) Some strains of *E. coli* can cause food poisoning. Following an outbreak, samples were taken from suspected food sources and cultured on agar plates. Serial dilutions were carried out to determine the number of viable bacteria in the samples. 0.25 cm³ was transferred to each agar plate and incubated at 37 °C. The number of colonies on each plate was then counted.

	Number of colonies per plate							
Dilution	Plate 1	Plate 2	Plate 3	Mean	SD			
10 ⁻³	426	503	521	483	50.5			
10 ⁻⁵	444	479	457	460	17.7			
10 ⁻⁷	275	293	310	293				
10 ⁻⁹	66	71	78	72	6.0			

(i) Calculate the missing standard deviation (SD) using the following formula. [3]

$$s = \sqrt{\frac{\Sigma(x - \bar{x})^2}{n - 1}}$$

s = standard deviation

 Σ = sum of

x = each value in the data set

 \overline{x} = mean of all values in the data set

n = number of values in the data set

The following table is given to help structure your calculation.

Plate number	Number of colonies per plate	$x-\overline{x}$	$(x-\overline{x})^2$
1	275		
2	293		
3	310		
Mean	293		Σ

Standard deviation =



Examiner only

Examiner only Suggest why the **mean values** for the first two dilutions were so close despite there being a 100 times difference in the dilutions. [1] (ii) State what the standard deviations of the first two dilutions tell you about the (iii) data. [1] Calculate the number of bacteria in $1 \, \text{cm}^3$ of the original sample using the 10^{-9} (iv) dilution. Give your answer in standard form. [3] Number of bacteria = 18



A400U101 09

BLANK PAGE

10

PLEASE DO NOT WRITE ON THIS PAGE



Examiner only

> A400U101 11

n M N ir N	Natural, species rich, seasonally-flooded grasslands are one of the rarest forms of flower-rich meadows with rare plants such as orchids. These rare plants survive on flooded meadows where levels of nitrates are low. Many such meadows have been lost through ploughing and the application of fertilisers to increase yields of hay. Many species-rich meadows in floodplains next to streams and rivers function as seasonal washlands, by temporarily storing flood water during periods of high water flow.						
	(a)	Explain how the low levels of nitrates are brought about in these meadows.	2]				
	(b)	Explain fully how the change in agricultural practices has led to the loss of this type meadow.	 of 3]				
	(C)	Given that one effect of global warming appears to be more flooding in the UK, discus why the government is encouraging landowners to preserve and re-instate such meadow in certain areas by compensating them for the loss of productive farm land.					



(d) Two species of plantain, greater plantain (*Plantago major*) and ribwort plantain (*Plantago lanceolata*) are very common in grassy areas in Britain. Both plantain species are frequently found on trampled ground.



Greater plantain (Plantago major)



Ribwort plantain (Plantago lanceolata)

The table shows some characteristics of these two species.

Feature	Greater plantain	Ribwort plantain	
Main growth form	rosette	rosette	
Drought tolerance	tolerant	not tolerant	
Resistance to physical damage	very resistant	moderately resistant	
Ability to vary growth form under different conditions	can vary	varies readily	
Seed germination	best near soil surface on open ground	best on lightly compacted soil either in open ground or amongst vegetation	
Overwintering	as small rosettes or underground	as small rosettes	



Examiner Describe the technique you would use to carry out an assessment of the abundance of these two species across a moderately trampled footpath. [3] (i) (ii) Using the information in the table, predict which species would be found mainly in the centre of the trampled path and which species is found mainly at the edges, giving reasons for your choice. [4]



only

((e)	level A foo Net	hic level transfer efficiency measures the energy that is transferred between trophic s in ecosystems. od chain can usually sustain no more than six energy transfers. Production Efficiency (NPE) measures how efficiently each trophic level uses and	Examiner only
		(i)	rporates the energy from its food into biomass available to the next trophic level. Why does a food chain usually sustain no more than six energy transfers? Explain why it would be more energy efficient to produce food in the form of corn, soybeans, and other crops rather than as meat and other animal products. [3]	
		(ii)	Explain why most warm-blooded organisms have to eat more often than cold- blooded organisms to get the energy they need for survival. [2]	
				21

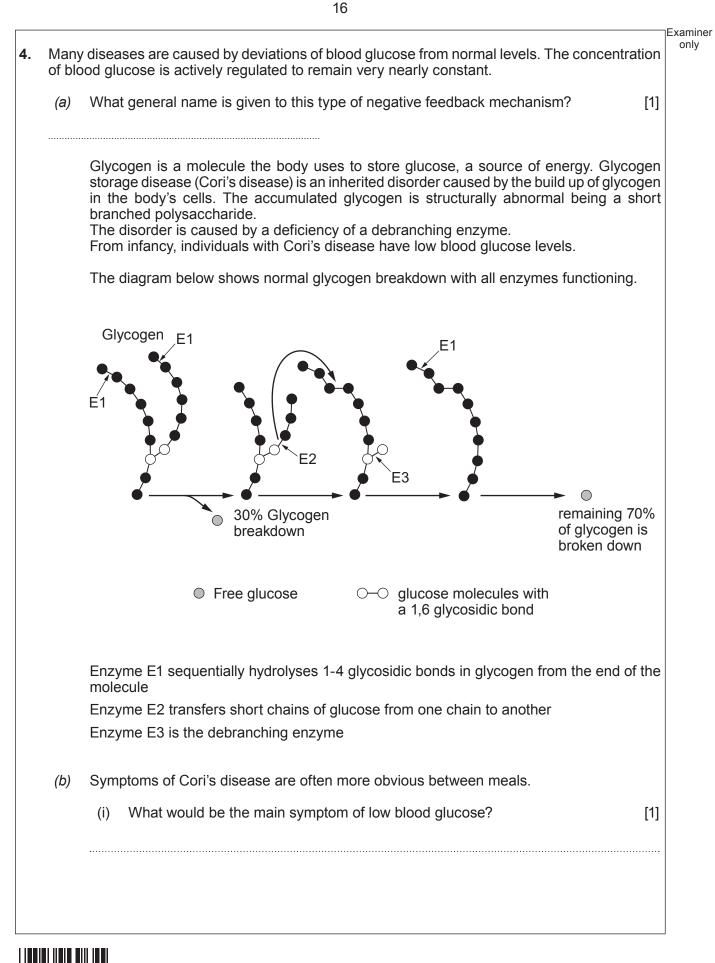


BLANK PAGE

15

PLEASE DO NOT WRITE ON THIS PAGE





 (c) Explain what has happened to produce a non-functional glycogen debranching enzyme. [3] (d) Both parents are usually unaffected and it affects both males and females equally. How is this gene most likely to be inherited?
 Both parents are usually unaffected and it affects both males and females equally. How
 Both parents are usually unaffected and it affects both males and females equally. How
 Both parents are usually unaffected and it affects both males and females equally. How
 [3] (d) Both parents are usually unaffected and it affects both males and females equally. How
 (d) Both parents are usually unaffected and it affects both males and females equally. How is this gene most likely to be inherited?
 (d) Both parents are usually unaffected and it affects both males and females equally. How is this gene most likely to be inherited?
 Both parents are usually unaffected and it affects both males and females equally. How is this gene most likely to be inherited?
(e) How does glycogen differ structurally from the storage polysaccharide starch? [1]



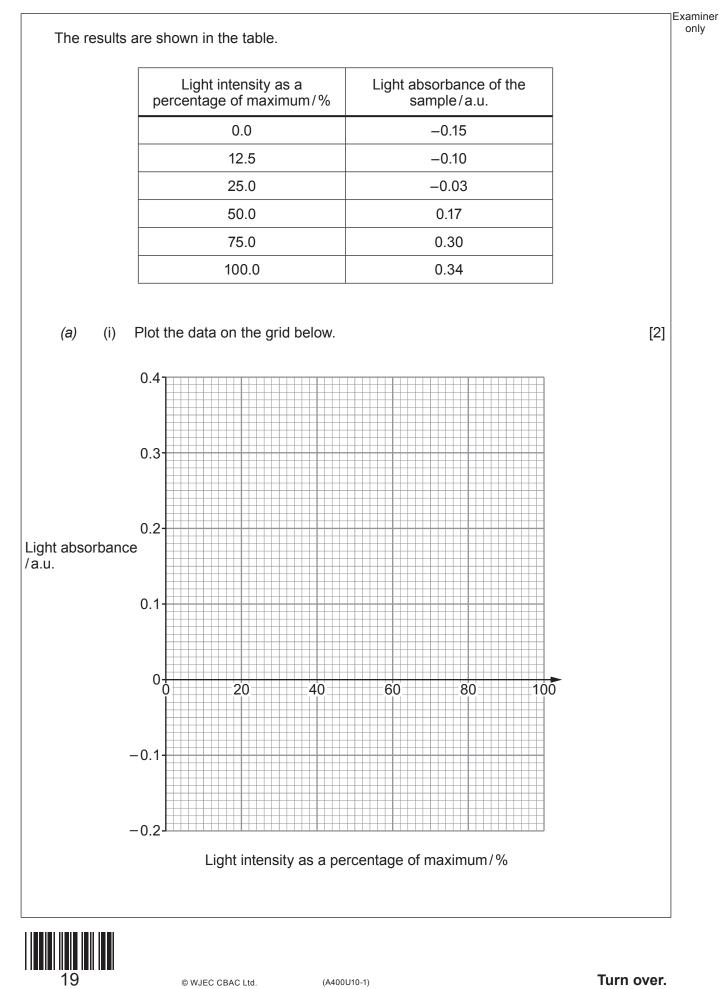
 Hydrogen carbonate indicator can be used to assess the carbon dioxide concentration in solution. The colours displayed by hydrogen carbonate indicator at different concentrations of CO₂ are shown below.

Increas indicat	sing CO ₂ i or	n		Starting colour of indicator		i	Decreasin indicator	g CO ₂ in ►
yellow		orange		red		magenta		purple
pH 7.6	pH 7.8	pH 8.0	pH 8.2	pH 8.4	pH 8.6	pH 8.8	pH 9.0	pH 9.2

An experiment was carried out to find the light intensity where the rate of respiration and photosynthesis are exactly equal (the compensation point) in a species of alga immobilised in algal balls.

- Six glass bottles were set up each containing 50 algal balls and 25 cm³ hydrogen carbonate indicator at the same CO₂ concentration. A range of five light intensities at the same wavelength were used.
- One was covered in aluminium foil to exclude all light.
- All of the bottles were left for one hour.
- The absorbance of the six solutions was measured in a colorimeter.
- The colorimeter measured the light absorbed by the sample as less than or greater than the initial colour of the tube.





(ii)	Use the graph to determine the compensation point. [1]
(iii)	With reference to the biochemical pathways of photosynthesis and respiration, explain how a light absorbance of 0 a.u. could be observed in this experiment. [4]
·····	
·····	
	ain why the colorimeter was used rather than visually assessing the change in colour e indicator. [1]
State	e two other variables that should have been controlled in this experiment. [2]

(d) A shade plant such as primrose must be able to photosynthesise effectively at lower light intensities, whilst grass species such as maize grow on open land. How would you predict the compensation points of maize and primrose to differ? [2] Explain your answer.



(b)

(C)

••••••

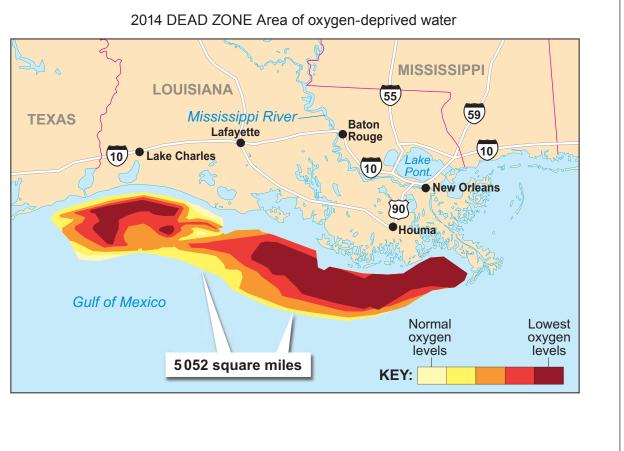
.....

Examiner only

© WJEC CBAC Ltd.

(A400U10-1)

(e) The coloured area on the map below shows an area of 5052 square miles, sampled in 2014, in the Gulf of Mexico which has extremely low oxygen levels at certain times of the year. The Mississippi River drains a large area of agricultural land, growing crops such as maize and soybean. It drains into the Gulf of Mexico.



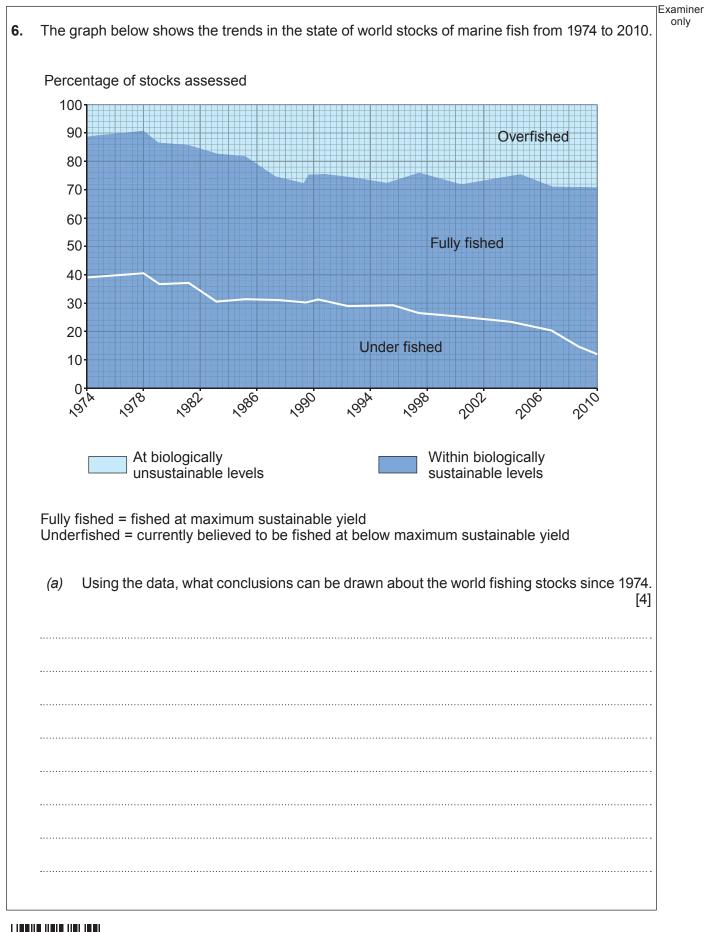
Using your knowledge of algal growth explain how the area of oxygen-deprived water in the Gulf of Mexico has occurred. [5]



Turn over.

17

Examiner only





(b) Describe three strategies, apart from aquaculture, which can be used to prevent overfishing and explain how each would help to conserve stocks. [3] One method of decreasing demands on wild fish stocks is the use of aquaculture. The (C) Scottish salmon industry is one such example. One problem with raising salmon this way is the high build up of parasites, such as lice, which feed on the blood and tissue of salmon. Why are the farmed fish more susceptible to infection by lice than wild fish and why (i) is eliminating the lice a problem for fish farms? [2] (ii) There are important environmental concerns that farmed fish can escape from their pens. Explain three reasons why it is important to the environment that the escape of farmed fish is prevented. [3]

23



12

Examiner only

7.	More than a billion years ago, aerobic bacteria colonised primordial eukaryotic cells the lacked the ability to use oxygen metabolically. A symbiotic relationship developed and becau permanent. The bacteria evolved into mitochondria, thus enabling the host cells to carry a aerobic metabolism, a much more efficient way to release energy than anaerobic glycolysis.	me out
	Describe the role of mitochondria in eukaryotic cells using your knowledge of respirate pathways. Explain how the original aerobic bacteria and primordial eukaryotic cells benefitted from t	
	relationship. Detailed diagrams are not required. [9 QE	
		•••••



Examiner only

Examiner only



26	
Γ	Examiner
	only
······	
END OF PAPER	9



Question number	Additional page, if required. Write the question number(s) in the left-hand margin.	Examiner only
		1



Question number	Additional page, if required. Write the question number(s) in the left-hand margin.	Examine only

